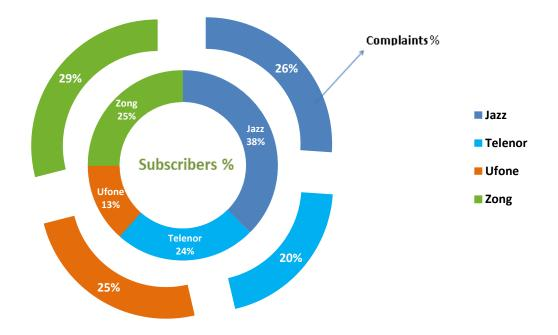
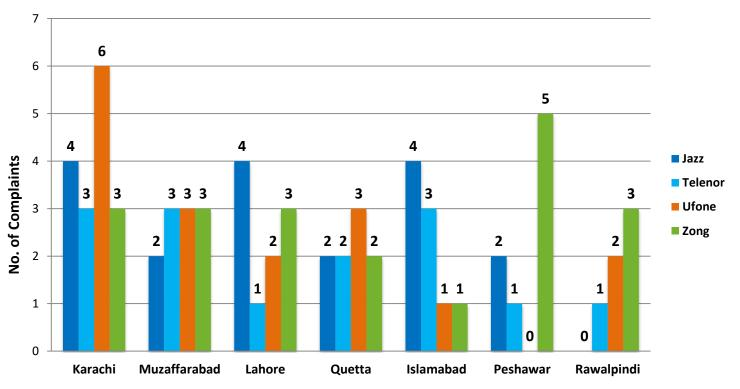
# Operator-wise and City-wise Percentage of Quality of Service Complaints during February 2024

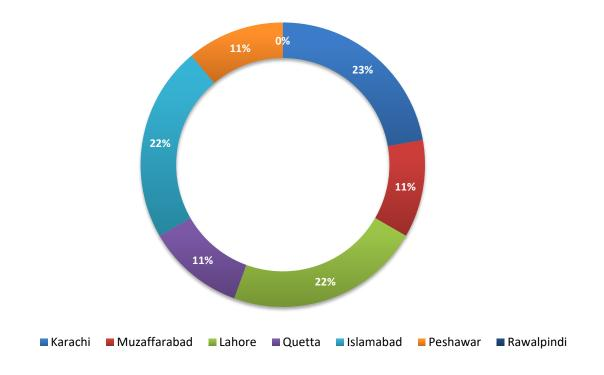
Operator-wise Percentage from Total Subscriber of Quality of Service Complaints During February 2024



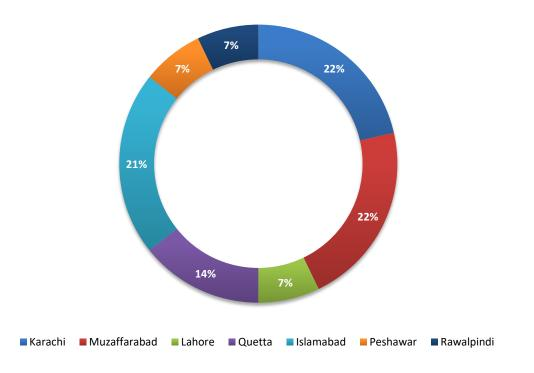
City-wise Complaints of Quality of Service Complaints against CMOs During February 2024

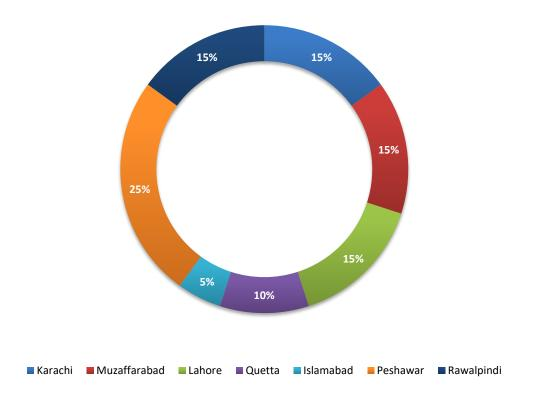


### City-wise Percentage of Quality of Service Complaints against Jazz During February 2024



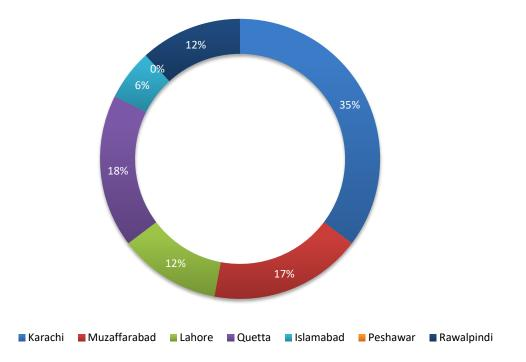
### City-wise Percentage of Quality of Service Complaints against Telenor During February 2024





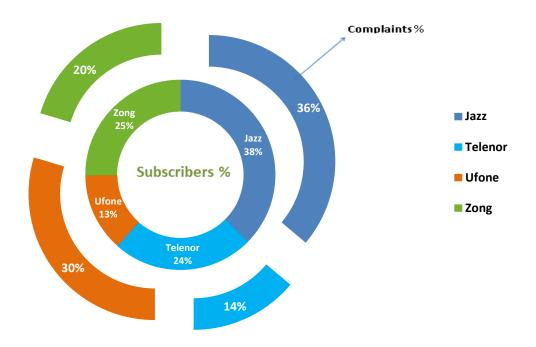
### City-wise Percentage of Quality of Service Complaints against Zong During February 2024

City-wise Percentage of Quality of Service Complaints against Ufone During February 2024

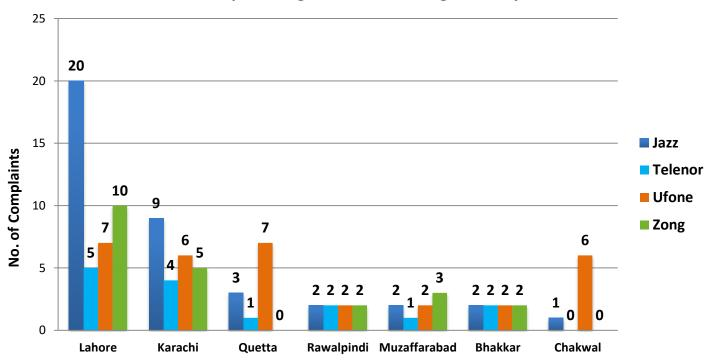


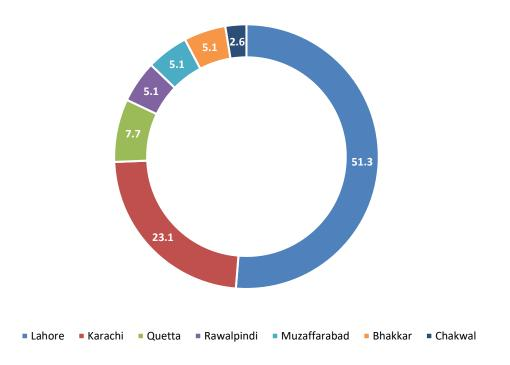
### Operator-wise and City-wise Percentage of Non Provision of Service in an Area / Coverage Issues during February 2024

Operator-wise Percentage from Total Received Complaints and Subscribers of Non Provision of Service in an Area / Coverage Issues Complaints during February 2024



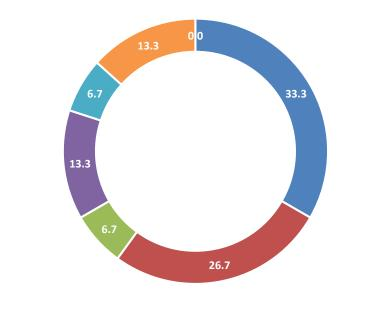
#### City-wise Complaints of Non Provision of Service in an Area / Coverage Issues Complaints against CMOs during February 2024





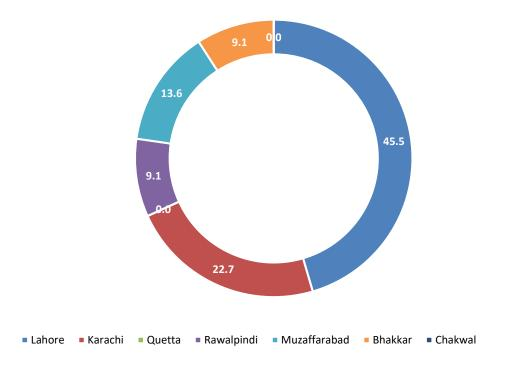
#### City-wise Percentage of of Non Provision of Service in an Area / Coverage IssuesComplaints against Jazz During February 2024

City-wise Percentage of of Non Provision of Service in an Area / Coverage IssuesComplaints against Telenor During February 2024

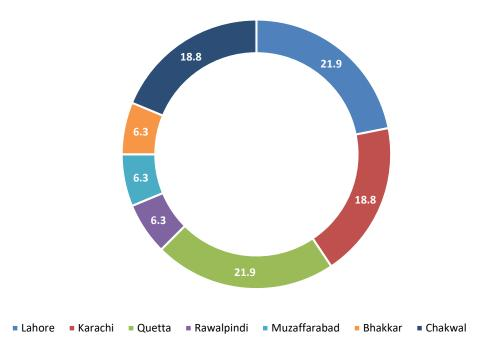


Lahore Karachi Quetta Rawalpindi Muzaffarabad Bhakkar Chakwal

City-wise Percentage of of Non Provision of Service in an Area / Coverage IssuesComplaints against Zong During February 2024

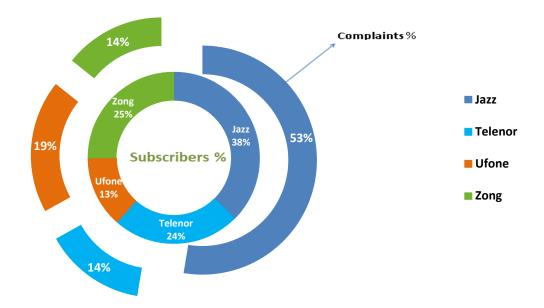


City-wise Percentage of of Non Provision of Service in an Area / Coverage IssuesComplaints against Ufone During February 2024

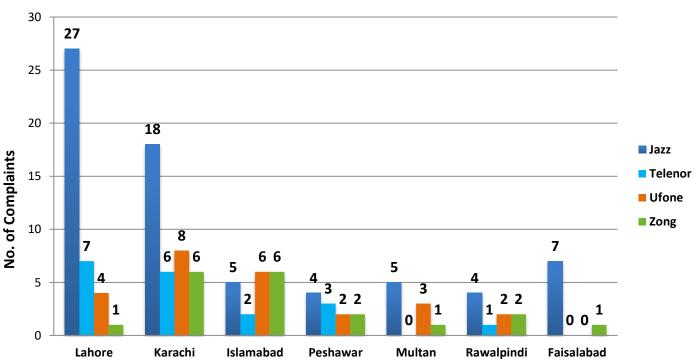


## **Operator-wise and City-wise Percentage of Billing Related** (Overcharging/Tariff/etc.) Complaints during February 2024

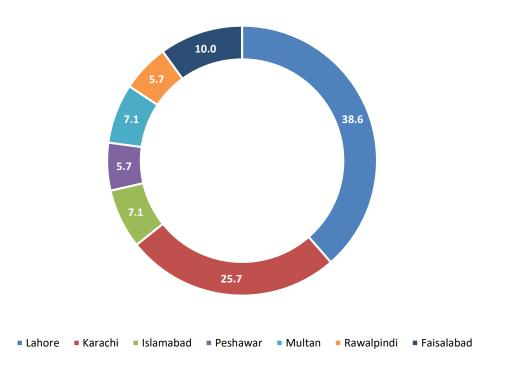
Operator-wise Percentage from Total Subscriber of Billing Related Complaints During February 2024



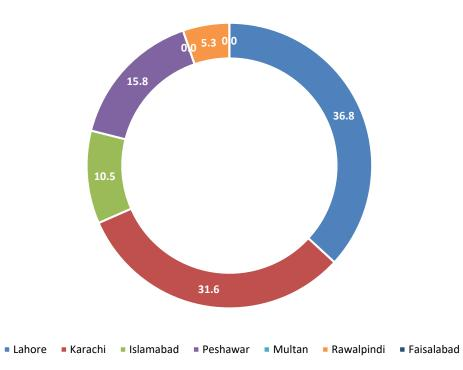
#### City-wise Complaints of Billing Related (Overcharging/ Tariff/ etc.) Complaints against CMOs during February 2024



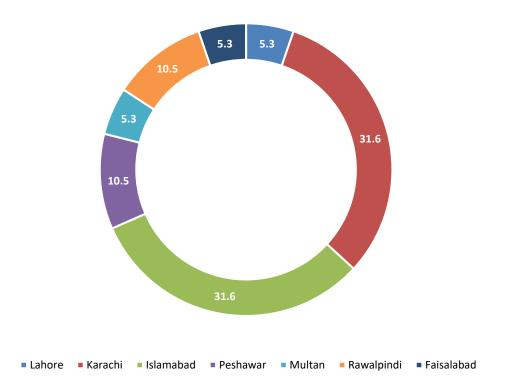
#### City-wise Percentage of of Billing Related Complaints against Jazz During February 2024



City-wise Percentage of of Billing Related Complaints against Telenor During February 2024



#### City-wise Percentage of of Billing Related Complaints against Zong During February 2024



#### City-wise Percentage of of Billing Related Complaints against Ufone During February 2024

