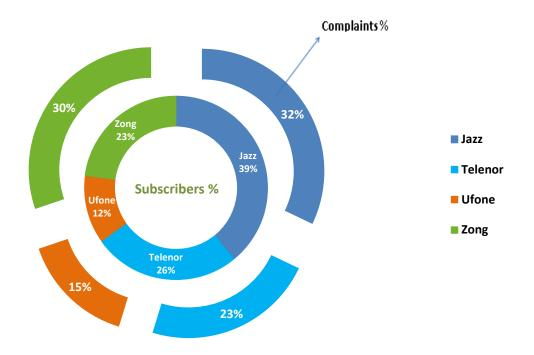
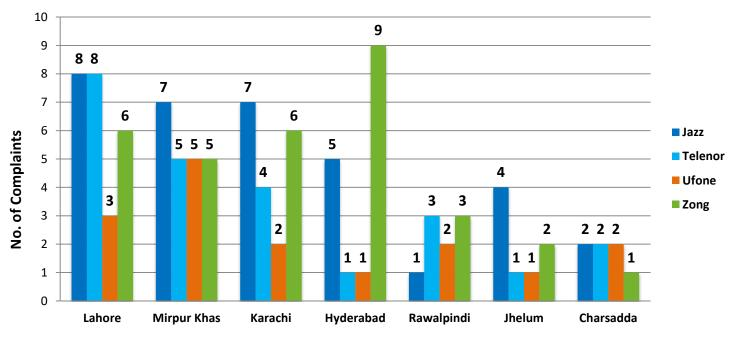
# Operator-wise and City-wise Percentage of Quality of Service Complaints during August 2023

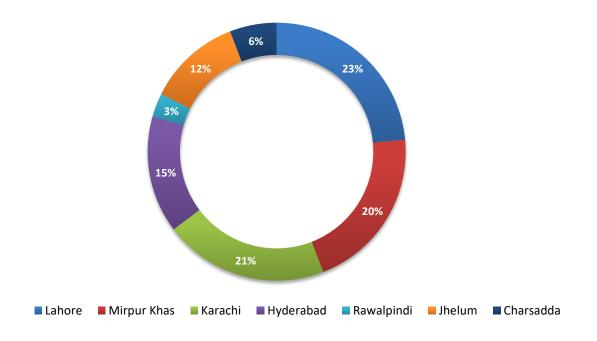
Operator-wise Percentage from Total Subscriber of Quality of Service Complaints During August 2023



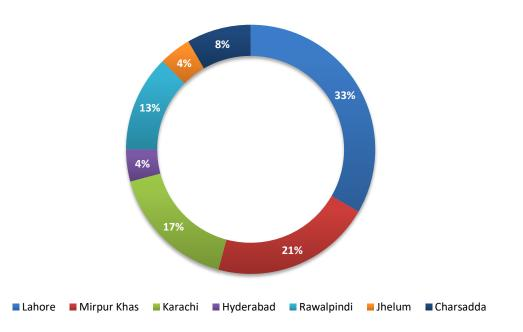




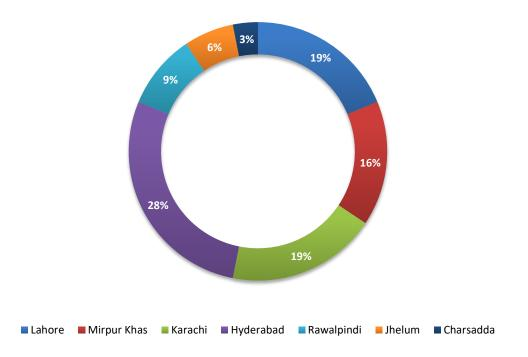
### City-wise Percentage of Quality of Service Complaints against Jazz During August 2023



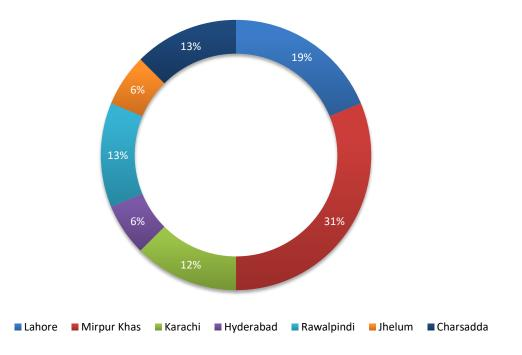
# City-wise Percentage of Quality of Service Complaints against Telenor During August 2023



### City-wise Percentage of Quality of Service Complaints against Zong During August 2023

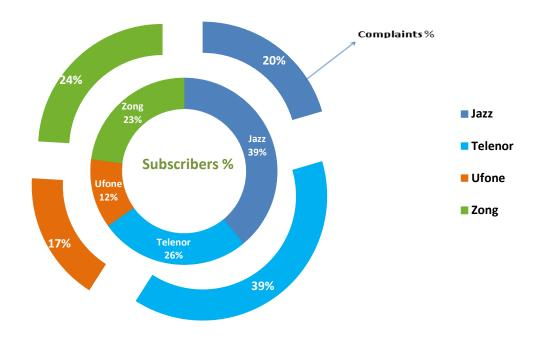


City-wise Percentage of Quality of Service Complaints against Ufone During August 2023

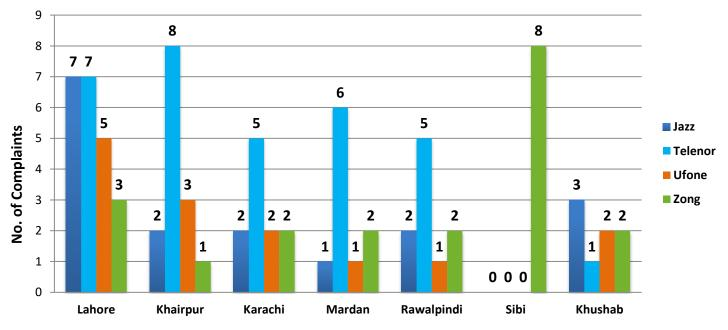


# Operator-wise and City-wise Percentage of Non Provision of Service in an Area / Coverage Issues during August 2023

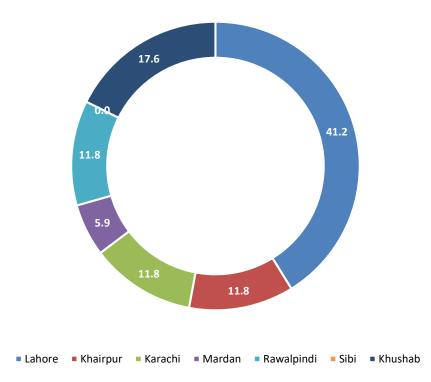
Operator-wise Percentage from Total Received Complaints and Subscribers of Non Provision of Service in an Area / Coverage Issues Complaints during August 2023



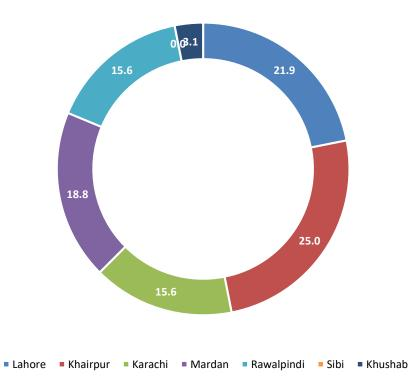
# City-wise Complaints of Non Provision of Service in an Area / Coverage Issues Complaints against CMOs during August 2023



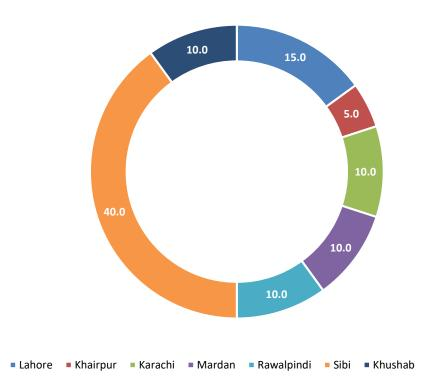
### City-wise Percentage of of Non Provision of Service in an Area / Coverage IssuesComplaints against Jazz During August 2023



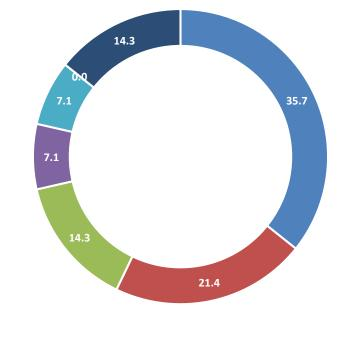
# City-wise Percentage of of Non Provision of Service in an Area / Coverage IssuesComplaints against Telenor During August 2023



### City-wise Percentage of of Non Provision of Service in an Area / Coverage IssuesComplaints against Zong During August 2023



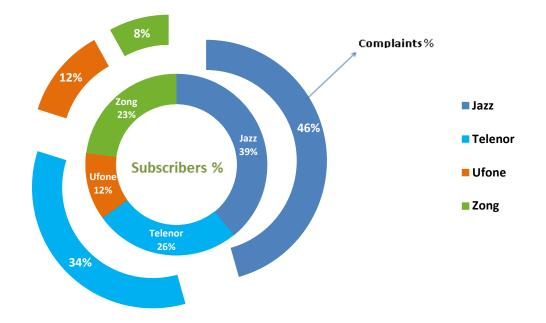
# City-wise Percentage of of Non Provision of Service in an Area / Coverage IssuesComplaints against Ufone During August 2023



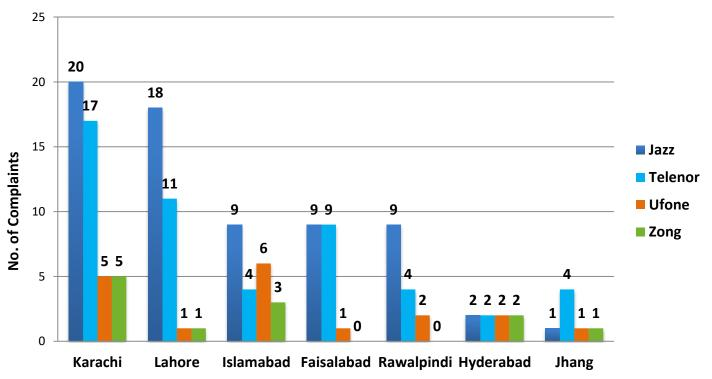
Lahore Khairpur Karachi Mardan Rawalpindi Sibi Khushab

# **Operator-wise and City-wise Percentage of Billing Related** (Overcharging/Tariff/etc.) Complaints during August 2023

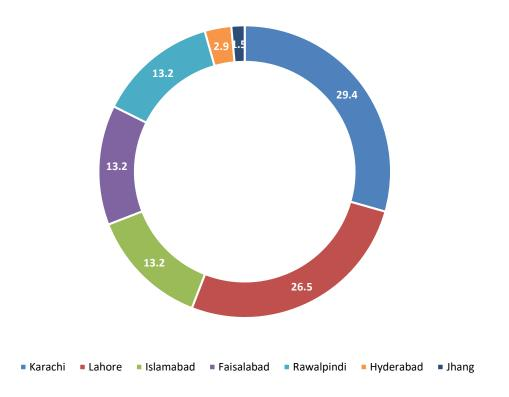
Operator-wise Percentage from Total Subscriber of Billing Related Complaints During August 2023



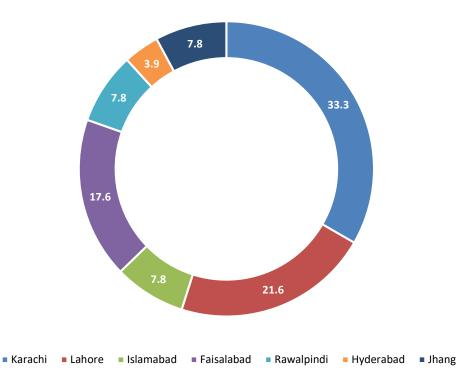
City-wise Complaints of Billing Related (Overcharging/ Tariff/ etc.) Complaints against CMOs during August 2023

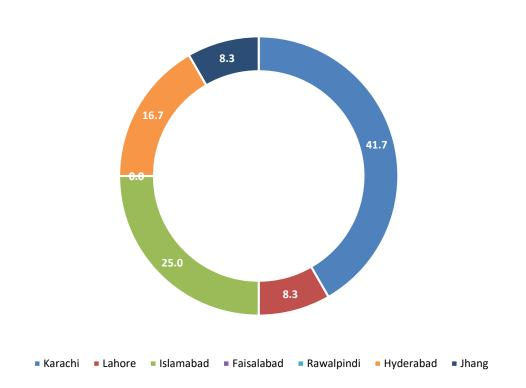


#### City-wise Percentage of of Billing Related Complaints against Jazz During August 2023



### City-wise Percentage of of Billing Related Complaints against Telenor During August 2023





### City-wise Percentage of of Billing Related Complaints against Zong During August 2023

City-wise Percentage of of Billing Related Complaints against Ufone During August 2023

